

Please write clearly in bl	ock capitals.		
Centre number		Candidate number	
Surname			
Forename(s)			
Candidate signature _			

# A-level PHYSICS

Paper 1

Monday 4 June 2018

Afternoon

Time allowed: 2 hours

## **Materials**

For this paper you must have:

- a pencil and a ruler
- a scientific calculator
- a Data and Formulae Booklet.

## Instructions

- Use black ink or black ball-point pen.
- Fill in the boxes at the top of this page.
- Answer all questions.
- You must answer the questions in the spaces provided. Do not write outside the box around each page or on blank pages.
- Do all rough work in this book. Cross through any work you do not want to be marked.
- · Show all your working.

## Information

- The marks for questions are shown in brackets.
- The maximum mark for this paper is 85.
- You are expected to use a scientific calculator where appropriate.
- A Data and Formulae Booklet is provided as a loose insert.

For Examiner's Use		
Question	Mark	
1		
2		
3		
4		
5		
6		
7–31		
TOTAL		



# **Section A**

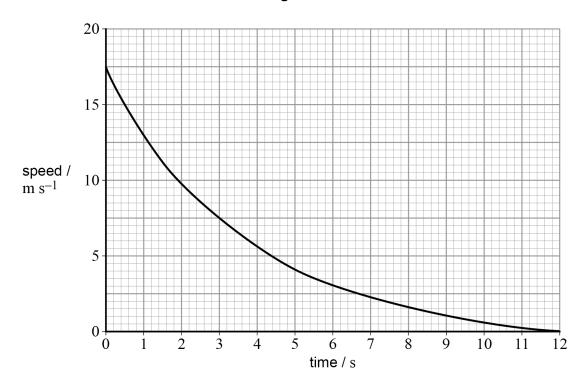
Answer all questions in this section.

0 1

Horizontal escape lanes made of loose gravel have been constructed at the side of some roads on steep hills so that vehicles can stop safely when their brakes fail.

**Figure 1** shows an engineer's prediction of how the speed of an unpowered vehicle of mass  $1.8\times10^4~kg$  will vary with time as the vehicle comes to rest in an escape lane.

Figure 1



0 1 . 1	Determine the force decelerating the vehicle 2.0 s after entering the escape	lane.
		[3 marks]

force decelerating the vehicle = N



0 1.2	Deduce whether a lane of length $85~\mathrm{m}$ is long enough to stop the vehicle, assuming that the engineer's graph is correct.
	[3 marks]
0 1.3	Discuss the energy transfers that take place when a vehicle is decelerated in an
	escape lane. [2 marks]
	[2 marks]
	[2 marks]
	[2 marks]
	[2 marks]
	[2 marks]
	[2 marks]
	[2 marks]
	[2 marks]
	[2 marks]
	[2 marks]
	Question 1 continues on the next page
	[2 marks]



0 1.4	An alternative to an escape lane containing gravel is an escape lane that consists of a ramp. An escape ramp is a straight road with a concrete surface that has a constant upward gradient.	
	One escape ramp makes an angle of 25° to the horizontal and is 85 m long.	
	Deduce whether this escape ramp is sufficient to stop the vehicle.	
	Assume that any frictional forces and air resistance that decelerate the vehicle are	
	negligible. [3 marks]	
0 1 . 5	Discuss whether an escape lane containing gravel or an escape ramp would provide the safer experience for the driver of the vehicle as it comes to rest.	
	[1 mark]	
		12



**Table 1** shows results of an experiment to investigate how the de Broglie wavelength  $\lambda$  of an electron varies with its velocity  $\nu$ .

Table 1

$v/10^7 \mathrm{m \ s^{-1}}$	$\lambda / 10^{-11} \text{ m}$
1.5	4.9
2.5	2.9
3.5	2.1

**0** 2. 1 Show that the data in **Table 1** are consistent with the relationship  $\lambda \propto \frac{1}{v}$ 

[2 marks]

0 2 . 2 Calculate a value for the Planck constant suggested by the data in **Table 1**.

[2 marks]

Planck constant = J s

Question 2 continues on the next page

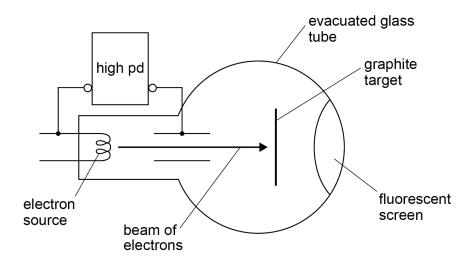


0 2 . 3

**Figure 2** shows the side view of an electron diffraction tube used to demonstrate the wave properties of an electron.

Figure 2

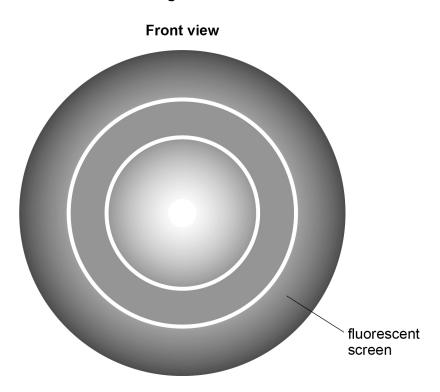
## Side view



An electron beam is incident on a thin graphite target that behaves like the slits in a diffraction grating experiment. After passing through the graphite target the electrons strike a fluorescent screen.

**Figure 3** shows the appearance of the fluorescent screen when the electrons are incident on it.

Figure 3





	Explain how the pattern produced on the screen supports the idea that the elebeam is behaving as a wave rather than as a stream of particles.	
	beam is behaving as a wave rather than as a stream of particles.	[3 marks]
	-	
0 2 . 4	Explain how the emission of light from the fluorescent screen shows that the	ne electrons
0 2 . 4	Explain how the emission of light from the fluorescent screen shows that the incident on it are behaving as particles.	
		[3 marks]



**Figure 4** shows the structure of a violin and **Figure 5** shows a close-up image of the tuning pegs.

Figure 4

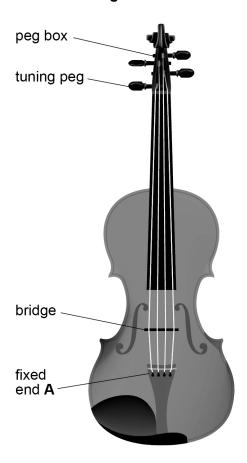


Figure 5



The strings are fixed at end **A**. The strings pass over a bridge and the other ends of the strings are wound around tuning pegs that have a circular cross-section. The tension in the strings can be increased or decreased by rotating the tuning pegs.

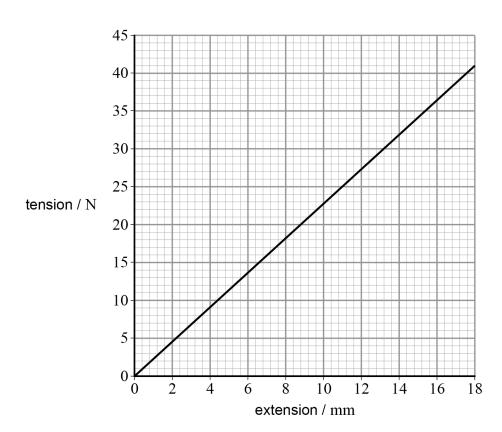
0 3.1	Explain how a stationary wave is produced when a stretched string is plucked.  [3 marks]
	[O marks]
0 3 . 2	The vibrating length of one of the strings of a violin is $0.33~\mathrm{m}$ When the tension in the string is $25~\mathrm{N}$ , the string vibrates with a first-harmonic frequency of $370~\mathrm{Hz}$
	Show that the mass of a $1.0\ m$ length of the string is about $4\times10^{-4}\ kg$
	[2 marks]
0 3.3	Determine the speed at which waves travel along the string in question $\bf 03.2$ when it vibrates with a first-harmonic frequency of $370~{\rm Hz}$
	[1 mark]
	1
	speed of waves =m s <sup>-1</sup>
	Question 3 continues on the next page



0 3 . 4

**Figure 6** shows how the tension in the string in question **03.2** varies with the extension of the string.

Figure 6



The string with its initial tension of  $25\ N$  is vibrating at a frequency of  $370\ Hz$  The diameter of the circular peg is  $7.02\ mm$ 



Determine the higher frequency that is produced when the string is stretched by rotating the tuning peg through an angle of  $75^{\circ}$ 

Assume that there is no change in the diameter of the string.

[4 marks]

frequency = Hz

' | L

10

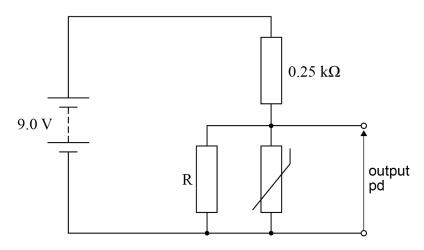
Turn over for the next question





Figure 7 shows a circuit designed by a student to monitor temperature changes.

Figure 7



The supply has negligible internal resistance and the thermistor has a resistance of  $750~\Omega$  at room temperature. The student wants the output potential difference (pd) at room temperature to be  $5.0~\rm V$ 

0 4 . 1

The  $0.25~k\Omega$  resistor is made of 50 turns of wire that is wound around a non-conducting cylinder of diameter 8.0~mm

Resistivity of the wire =  $4.2 \times 10^{-7} \ \Omega \ m$ 

Determine the area of cross-section of the wire that has been used for the resistor.


[3 marks]

area of cross-section =  $m^2$ 

0 4.2	The student selects a resistor rated at $0.36~W$ for the $0.25~k\Omega$ resistor in Fig.	gure 7.
	Determine whether this resistor is suitable.	[2 marks]
0 4.3	Determine the value of R that the student should select.	
	Give your answer to an appropriate number of significant figures.	[5 marks]
	value of R =	Ω
	Question 4 continues on the next page	

0 4.4	State and explain the effect on the output pd of increasing the temperature of the thermistor.	
	[2 ma	rks]



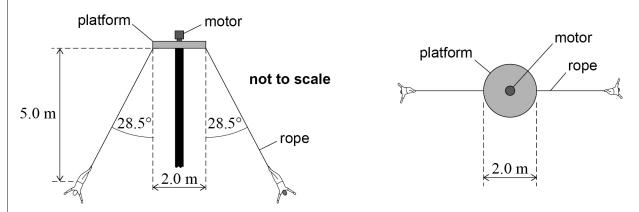




**Figure 8** shows a side view of an act performed by two acrobats. **Figure 9** shows the view from above.

Figure 9

Figure 8



The acrobats, each of mass  $85~\rm kg$ , are suspended from ropes attached to opposite edges of a circular platform that is at the top of a vertical pole. The platform has a diameter of  $2.0~\rm m$ 

A motor rotates the platform so that the acrobats move at a constant speed in a horizontal circle, on opposite sides of the pole.

When the period of rotation of the platform is  $5.2~\mathrm{s}$ , the centre of mass of each acrobat is  $5.0~\mathrm{m}$  below the platform and the ropes are at an angle of  $28.5^{\circ}$  to the vertical as shown in **Figure 8**.

**0 5** . **1** Show that the linear speed of the acrobats is about  $4.5 \text{ m s}^{-1}$ 

[2 marks]



0 5.2	Determine the tension in each rope that supports the acrobats.  [3 marks]	<b>3]</b>
	tension =	1
0 5.3	Discuss the consequences for the forces acting on the pole when one acrobat has a much greater mass than the other.  [3 marks]	;]
		_
		_
		_
		_
		-
		-
		_
		_
		_



**Figure 10** shows two railway trucks **A** and **B** travelling towards each other on the same railway line which is straight and horizontal.

Figure 10



The trucks are involved in an inelastic collision. They join when they collide and then move together.

The trucks move a distance of 15 m before coming to rest.

Truck **A** has a total mass of 16~000~kg and truck **B** has a total mass of 12~000~kg

Just before the collision, truck **A** was moving at a speed of  $2.8~m~s^{-1}$  and truck **B** was moving at a speed of  $3.1~m~s^{-1}$ 

0 6 . 1 State the quantity that is **not** conserved in an inelastic collision.

[1 mark]

[3 marks]

0 6.3	Calculate the impulse that acts on each truck during the collision. Give an appropriate unit for your answer.	[2 marks]
	impulse =	_ unit
0 6.4	Explain, without doing a calculation, how the motion of the trucks in collision would be different for a collision that is perfectly elastic.	[2 marks]





# **Section B**

Each of Questions  ${f 07}$  to  ${f 31}$  is followed by four responses,  ${f A},\,{f B},\,{f C}$  and  ${f D}.$ 

For each question select the best response.

•		wer per question is allowed.	
For each	n ansv	ver completely fill in the circle alongside the appropriate answer.	
CORRECT N	METHOD	● WRONG METHODS	
If you wa	ant to	change your answer you must cross out your original answer as s	hown.
If you wi shown.	ish to	return to an answer previously crossed out, ring the answer you no	ow wish to select as
		our working in the blank space around each question but this will r dditional sheets for this working.	not be marked.
0 7	What	t is a correct unit for the area under a force-time graph?	
			[1 mark]
	A	N m	0
	В	$kg m s^{-1}$	0
	С	$kg m s^{-2}$	0
	D	$\mathrm{N}\;\mathrm{s}^{-1}$	0
0 8	She ends	ident carries out an experiment to determine the resistivity of a medetermines the resistance from measurements of potential different of the wire and the corresponding current. She measures the lenger and the diameter of the wire using a micrometer. Each measurementainty of $1\%$	ce between the gth of the wire with
	Whic	th measurement gives the largest uncertainty in the calculated value	ue of the resistivity? [1 mark]
	Α	current	0
	В	diameter	0
	С	length	0
	D	potential difference	



**9** Fluoride ions are produced by the addition of a single electron to an atom of fluorine  ${}^{19}_{9}$ F.

What is the magnitude of specific charge of the fluoride ion?

[1 mark]

**A**  $3.2 \times 10^{-26} \,\mathrm{C \ kg^{-1}}$ 



 $\textbf{B} \qquad 8.4 \times 10^{-21} \; C \; kg^{-1}$ 

0

 $\textbf{C} \qquad 5.0 \times 10^6\,C\;kg^{-1}$ 

0

 $\text{D} \qquad 4.5 \times 10^7 \ C \ kg^{-1}$ 

0

1 0 Two gamma photons are produced when a muon and an antimuon annihilate each other.

What is the minimum frequency of the gamma radiation that could be produced?

[1 mark]

**A**  $2.55 \times 10^{16} \, \text{Hz}$ 



**B**  $5.10 \times 10^{16} \, \text{Hz}$ 

0

 $\textbf{C} \qquad 2.55 \times 10^{22} \ Hz$ 

0

 $\textbf{D} \qquad 5.10 \times 10^{22}~Hz$ 

0

**1 1** The  $\Sigma^0$  baryon, composed of the quark combination uds, is produced through the strong interaction between a  $\pi^+$  meson and a neutron.

$$\pi^+ + n \rightarrow \Sigma^0 + X$$

What is the quark composition of X?

[1 mark]

 $\mathbf{A}$   $u\bar{s}$ 

0

**B** ud

\_

C ud

 $\mathbf{D}$  ud $\bar{s}$ 



1 2 An iodine nucleus decays into a nucleus of Xe-131, a beta-minus particle and particle Y.

$$^{131}_{53}$$
 I  $\rightarrow ^{131}_{54}$  Xe +  $^{0}_{-1}$ e + Y

Which is a property of particle Y?

[1 mark]

**A** It has a lepton number of +1



**B** It is an antiparticle



**C** It is negatively charged



**D** It experiences the strong interaction



1 3 The diagram shows an energy-level diagram for a hydrogen atom.

-0.54  eV
-0.5 <b>+ C V</b>
$-0.85  \mathrm{eV}$
$-0.85 \mathrm{C}\mathrm{v}$

ground \_\_\_\_\_\_ -13.6 eV

Electrons, each having a kinetic energy of  $2.0\times10^{-18}~J$ , collide with atoms of hydrogen in their ground state. Photons are emitted when the atoms de-excite.

How many different wavelengths can be observed with incident electrons of this energy?

[1 mark]

**A** 1



**B** 3



**C** 6



**D** 7

0

Photons of wavelength 290 nm are incident on a metal plate. The work function of the metal is 4.1 eV

What is the maximum kinetic energy of the emitted electrons?

[1 mark]

**A** 0.19 eV



**B** 4.3 eV



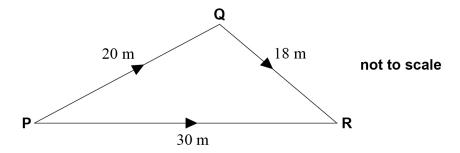
**c** 6.9 eV



**D** 8.4 eV



1 5 In the diagram, **P** is the source of a wave of frequency 50 Hz



The wave travels to **R** by two routes,  ${\bf P} \to {\bf Q} \to {\bf R}$  and  ${\bf P} \to {\bf R}$ . The speed of the wave is  $30~{\rm m~s}^{-1}$ 

What is the path difference between the two waves at **R** in terms of the wavelength  $\lambda$  of the waves?

[1 mark]

**A** 4.8λ



**B** 8.0λ



**C** 13.3λ



**D** 20.0λ





1 6		t from a point source passes through a single slit and is then incident on ngement. An interference pattern is observed on the screen.	a double-slit
		screen	
		double slit	
		light source	
	Wha	t will increase the fringe spacing?	[1 mark]
	A	increasing the separation of the single slit and the double slit	0
	В	increasing the width of the single slit	0
	С	decreasing the distance between the double slits and the screen	0
	D	decreasing the separation of the double slits	0
1 7	on th	fraction grating has $500$ lines per $ m mm$ . When monochromatic light is incine grating the third-order spectral line is formed at an angle of $60^\circ$ from the grating.	
	A	220 nm	0
	В	580 nm	0
	С	960 nm	0
	D	1700 nm	0

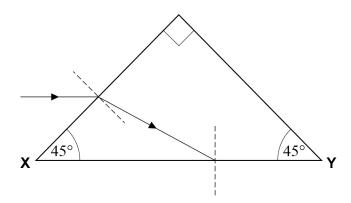


1 8		lectromagnetic wave enters a fibre-optic cable from air. On entering slows down to three-fifths of its original speed.	ng the cable, the
	Wha	t is the refractive index of the core of the fibre-optic cable?	[1 mark]
	Α	0.67	0
	В	1.33	0
	С	1.50	0
	D	1.67	0

Turn over for the next question



1 9 The diagram shows part of the path of a ray of light through a right-angled prism.

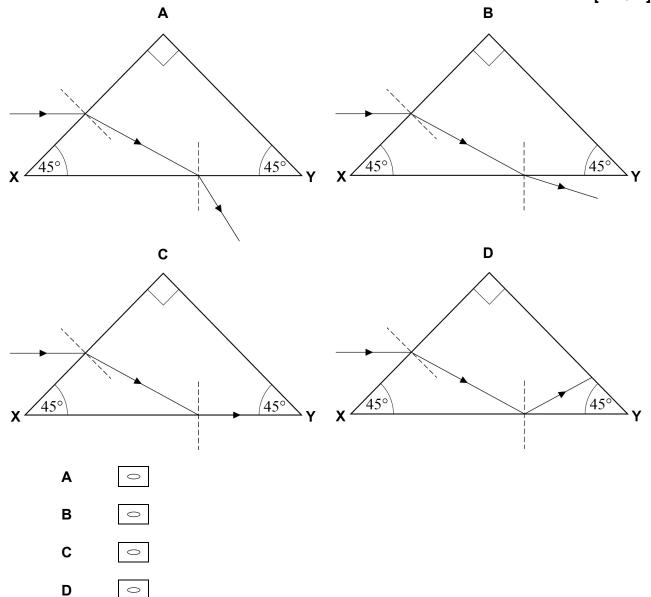


The prism is made of glass of refractive index 1.5

The incident light ray is parallel to the face **XY**. The ray is refracted towards the face **XY**.

What is the path of the ray after it is incident on face XY?

[1 mark]



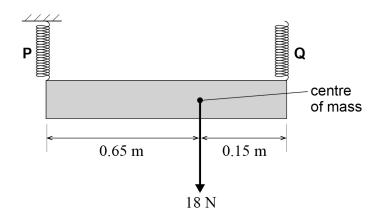
**2 0** Three coplanar forces  $F_1$ ,  $F_2$  and  $F_3$  act on a point object.

Which combination of forces can never produce a resultant force of zero?

[1 mark]

	$F_1/N$	$F_2/N$	$F_3$ / N	
Α	3	4	5	0
В	8	8	8	0
С	2	10	10	0
D	3	6	10	0

A non-uniform sign is  $0.80~\mathrm{m}$  long and has a weight of  $18~\mathrm{N}$  lt is suspended from two vertical springs **P** and **Q**. The springs obey Hooke's law and the spring constant of each spring is  $240~\mathrm{N~m}^{-1}$ 



The top end of spring  ${\bf P}$  is fixed and the top end of spring  ${\bf Q}$  is adjusted until the sign is horizontal and in equilibrium.

What is the extension of spring **Q**?

[1 mark]

**A** 0.014 m

0

**B** 0.038 m

0

**C** 0.049 m

0

**D** 0.061 m

0



What is the thrust produced by the rocket motor?

[1 mark]

**A**  $1.7 \times 10^4 \text{ N}$ 



**B**  $1.0 \times 10^5 \, \text{N}$ 



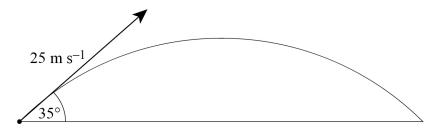
**C**  $1.3 \times 10^5 \text{ N}$ 



**D**  $1.6 \times 10^5 \text{ N}$ 



**2 3** A projectile is launched with a speed of  $25 \text{ m s}^{-1}$  at an angle of  $35^{\circ}$  to the horizontal, as shown in the diagram.



Air resistance is negligible.

What is the time taken for the projectile to return to the ground?

[1 mark]

**A** 1.5 s



**B** 2.1 s



**c** 2.9 s



**D** 4.2 s

0

A steel wire **W** has a length *l* and a circular cross-section of radius *r*. When **W** hangs vertically and a load is attached to the bottom end, it extends by *e*. Another wire **X** made from the same material has the same load attached to it.

Which length and radius for **X** will produce an extension of  $\frac{e}{4}$ ?

[1 mark]

	Length of X	Radius of X	
Α	0.51	2r	0
В	l	4 <i>r</i>	0
С	21	2r	0
D	41	4 <i>r</i>	0

How many ions pass a point in 1.0 minute?

[1 mark]

**A**  $2.0 \times 10^{18}$ 

0

**B**  $4.0 \times 10^{18}$ 

0

**C**  $1.2 \times 10^{20}$ 

0

**D**  $2.4 \times 10^{20}$ 

- 0

What is the time taken for the battery to discharge completely?

[1 mark]

**A** 2 hours

0

**B** 48 hours

)

**C** 120 hours

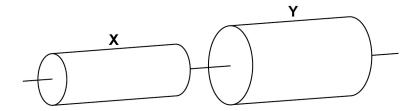
0

**D** 140 hours

0



The two resistors shown are both uniform cylinders of equal length made from the same conducting putty.



The diameter of  $\mathbf{Y}$  is twice that of  $\mathbf{X}$ . The resistance of  $\mathbf{Y}$  is R.

What is the total resistance of the combination?

[1 mark]

 $A \qquad \frac{4R}{5}$ 

0

**B** 3*R* 

0

 $\mathbf{C}$  4R

0

**D** 5*R* 

- 0
- 2 8 A voltmeter is used to measure potential difference for a component X.

Which row gives the position and ideal resistance for the voltmeter?

[1 mark]

	Position	Ideal resistance	
A	in series with X	infinite	0
В	in series with X	zero	0
С	in parallel with X	infinite	0
D	in parallel with X	zero	0

2 9 A body performs simple harmonic motion.

What is the phase difference between the variation of displacement with time and the variation of acceleration with time for the body?

[1 mark]

**A** 0



 $\mathbf{B} \qquad \frac{\pi}{4} \text{ rad}$ 



 $\mathbf{c} = \frac{\pi}{2} \text{ rad}$ 



**D**  $\pi$  rad



An object of mass  $0.15~\mathrm{kg}$  performs simple harmonic motion. It oscillates with amplitude 55 mm and frequency  $0.80~\mathrm{Hz}$ 

What is the maximum value of its kinetic energy?

[1 mark]

**A**  $5.7 \times 10^{-3} \, \text{J}$ 



**B**  $11 \times 10^{-3} \, \text{J}$ 

|--|

**C** 0.57 J



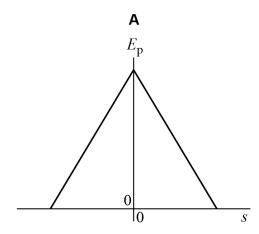
**D** 11 J

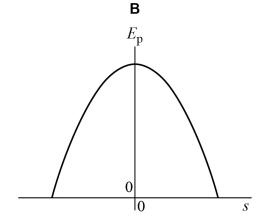


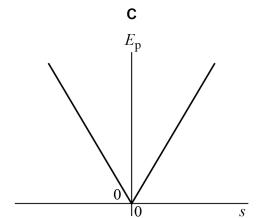
Turn over for the next question

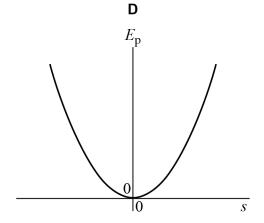
3 1 Which graph shows how the gravitational potential energy  $E_{\rm p}$  of a simple pendulum varies with displacement s from the equilibrium position?

[1 mark]









**A** 

В

C

D o

## **END OF QUESTIONS**

#### Copyright information

For confidentiality purposes, from the November 2015 examination series, acknowledgements of third party copyright material will be published in a separate booklet rather than including them on the examination paper or support materials. This booklet is published after each examination series and is available for free download from www.aqa.org.uk after the live examination series.

Permission to reproduce all copyright material has been applied for. In some cases, efforts to contact copyright-holders may have been unsuccessful and AQA will be happy to rectify any omissions of acknowledgements. If you have any queries please contact the Copyright Team, AQA, Stag Hill House, Guildford, GU2 7XJ.

Copyright © 2018 AQA and its licensors. All rights reserved.

